INTERNATIONAL JOURNAL OF PLANT PROTECTION VOLUME 8 | ISSUE 2 | OCTOBER, 2015 | 270-278



RESEARCH PAPER

DOI: 10.15740/HAS/IJPP/8.2/270-278

Insect pest complex of chilli, *Capsicum annum* L. and their natural enemies in Jabalpur

■ P.S. CHINTKUNTLAWAR¹, U.A. PAWAR* AND A.K. SAXSENA²

Department of Agricultural Entomology, K.K. Wagh College of Agriculture, Panchavati, NASHIK (M.S.) INDIA ¹Department of Plant Protection, Institute of Agricultural Sciences, Palli Siksha Bhavana, Visva Bharti, Bolpur, BIRBHUM (W.B.) INDIA

²Department of Agricultural Entomology, Jawaharlal Nehru Krishi Vishwa Vidyalaya, JABALPUR (M.P.) INDIA

ARITCLE INFO

Received:28.04.2015Revised:07.08.2015Accepted:22.08.2015

KEY WORDS : Chilli, Key pest, Predator, Parasitoid, Canopy level

ABSTRACT

A field experiment was conducted at experimental field of the Department of Horticulture, Maharajpur, J.N. Krishi Vishwa Vidyalaya, Jabalpur (M.P.) during *winter* season of 2009-10. In chilli, six species of insect pests and two species of cocinellid predator and one braconid parasitoid of aphid were enumerated. At first sucking pests like whitefly, thrips, aphid and jassid were appeared at 7 days after transplanting and remained active till onset of reproductive stage. The Lepidopteron borers *viz.*, *Helicoverpa armigera* and *Spodoptera litura* tobacco caterpillar and gram pod borer appeared were the next group of insects appear on the crop during reproductive stage and remained there till the crop matures. All these are the key pests of chilli in the region which caused colossal yield losses. The natural enemies observed were two species of lady bird beetle and a parasitoid of aphid. Parasitoid of aphid was observed when the crop was about 63 and 84 days old, respectively *i.e.* the reproductive stage it is evident that the natural enemies was present on the aphids when which remained active up to the third week of March *i.e.* aphids population were disappeared in the reproductive stage of the crop.

How to view point the article : Chintkuntlawar, P.S., Pawar, U.A. and Saxsena, A.K. (2015). Insect pest complex of chilli, *Capsicum annum* L. and their natural enemies in Jabalpur. *Internat. J. Plant Protec.*, **8**(2): 270-278.

INTRODUCTION

Email: udaypawar91@gmail.com

*Corresponding author:

Chilli, *Capsicum annum* L. (2n=24) is one of the important cash crops grown in almost all parts of the country and is widely grown in the tropics and subtropics as well as under glass houses in temperate regions. It is commonly used as condiments, the pungency in chilli is

due to a substance "capsaicin" (Kumar *et al.*, 2005). India is a major producer, exporter and consumer of chilli. The area of chilli in the country is 794 thousand hectares with an annual production of 1304 metric tonnes and productivity of 1.6 metric tonnes/ha (Anonymous, 2013).

The major states growing chilli in the country are Andhra Pradesh, Gujarat, Karnataka, Madhya Pradesh,

Maharashtra, Orissa, Rajasthan, Tamil Nadu, Uttar Pradesh, West Bengal etc. Andhra Pradesh ranks first both in area and production (Anonymous, 2005). In Madhya Pradesh area under chilli crop is 54.41 thousand hectare, with total production of 93.57 metric tonnes and productivity with 1.71 metric tonnes/ha (Anonymous, 2013). The major producing districts are Khargone, Dhar, Khandwa, Indore, and Betul (Anonymous, 2005).

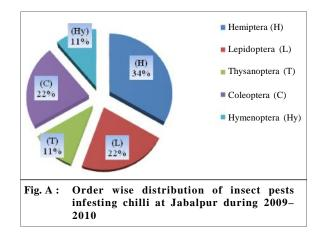
The area under Madhya Pradesh is high whereas, production and productivity is less significant. Although there are number of factors responsible for depressing the yield of chilli but incidence of various insect pests is one of major bottlenecks of production.

The insect pests which cause significant damage to the crop are comprises of more than 39 genera and 51 species of insects and mite species in the field as well as in the storage (Hosamani et al., 2005). Pests are dynamic in nature and successions of pests occur with the nature of the agro-ecosystem and reports are available on the succession of the insect pests of chilli from the different parts of the country. Various insect and non-insect pests infest chilli; of which thrips, Scirtothrips dorsalis Hood (Thripidae: Thysanoptera) is considered as most destructive pest leading to 30 to 50 per cent yield loss under severe infestation (Bhede et al., 2008). Thrips alone is reported to be a major pest of chilli in south India and in M.P. (Patel and Khatri, 1982) and Gujarat (Patel et al., 1983) causing 25-50 per cent loss of yield. Whereas, Narvaria (2003) reported 60 to 74 per cent loss in yield. Till date 55 pests are reported to infest chilli crop (Jadhav et al., 2004).

In light of these facts and changing scenario of pest complex investigations were planned to study insect pests and their natural enemies associated with chilli crop ecosystem.

MATERIAL AND METHODS

Succession of insect pests and their natural enemies were studied on chilli genotype MHCP-307. Crop was raised following all recommended agronomic practices. Mention datail of nursery raising. Seedling at 3-4 leaved stage were transplanted at 25 days old seedlings in main plot size of 72 sq. m with spacing $50 \text{cm} \times 45 \text{cm}$. Regular observations were taken immediately after germination in the nursery as well as in the transplanted plot and continued till last picking of fruits. The sequence in which the pests and natural enemies appeared was noted on 25 tagged plants, for sucking pest complex (whitefly, thrips, aphids and jassids) nymphs and adults population were recorded on six leaves (two each from bottom, middle and top) of each plant whereas borer complex were recorded on whole plant (Fig. A). Observations were recorded twice in a standard week. The crop was kept unprotected for this purpose. The sequence in which the pests appeared was also noted. The status of different insect pests recorded was determined on the basis of the damage caused by them.



RESULTS AND DISCUSSION

The findings of the present study as well as relevant discussion have been presented in Fig. 1 to 4 and Tables 1 to 4.

Whitefly, *Bemisia tabaci* (Gennadius) (Hemiptera: Aleyrodidae) :

Both nymph and adult whitefly were the damaging stages and feed by sucking on the lower side of the leaf. First appearance of whiteflies was observed when the crop age was about 7 days *i.e.* vegetative stage (45^{th} SW) (Table 1 and Fig. 1). From the figure it is evident that the pest was present on the crop during the reproductive stage and remained active upto the first week of April (14^{th} SW) *i.e.* the maturity stage of the crop. However the pest was not observed during 3^{rd} and 4^{th} week of March (11^{th} and 12^{th} SW).

Chilli thrips, *Scirtothrips dorsalis* (Hood) (Thysanoptera: Thripidae):

First appearance of chilli thrips were observed when the crop age was about 21 days *i.e.* vegetative stage $(47^{\text{th}} \text{ SW})$ (Table 1 and Fig. 1). Nymph and adult thrips

INSECT PEST COMPLEX OF CHILLI & THEIR NATURAL ENEMIES

Table 1 · Succession of pest complex and their natural enemies on chilli at Jabahnur during 2009-2010

Date of Obs.	S.W.		Crop	Crop growth				
Dute of Cos.	5.00	Common name	Insects Scientific name	Order	Family	age (DAT)	stage	
10 Nov., 2009	45	Whitefly	Bemisia tabaci (Gennadius)	Hemiptera	Aleyrodidae	7	Vegetative	
17 Nov2009	46	Whitefly	Bemisia tabaci (Gennadius)	Hemiptera	Aleyrodidae	14	Vegetative	
24 Nov2009	47	Whitefly	Bemisia tabaci (Gennadius)	Hemiptera	Aleyrodidae	21	Vegetative	
		Thrips	Scirtothrips dorsalis (Hood)	Thysanoptera	Thripidae			
1 Dec 2009	48	Whitefly	Bemisia tabaci (Gennadius)	Hemiptera	Aleyrodidae	28 to	Vegetative and	
to	to	Thrip	Scirtothrips dorsalis (Hood)	Thysanoptera	Thripidae	56	Reproductive	
29 Dec 2009	52	Aphid	Aphis gossypii (Glover)	Hemiptera	Aphididae			
1 Jan 2010	1	Whitefly	Bemisia tabaci (Gennadius)	Hemiptera	Aleyrodidae	63 to	Reproductive	
То	to	Thrips	Scirtothrips dorsalis (Hood)	Thysanoptera	Thripidae	77	-	
19 Jan 2010	3	Aphid	Aphis gossypii (Glover)	Hemiptera	Aphididae			
		Lady bird beetle	Coccinella septempunctata (Linnaeus)	Coleoptera	Coccinellidae			
			Menochilus sexmaculatus (Fabricius)	Coleoptera	Coccinellidae			
26 Jan 2010	4 to 8	Whitefly	Bemisia tabaci (Gennadius)	Hemiptera	Aleyrodidae	84 to	Reproductive	
to		Thrips	Scirtothrips dorsalis (Hood)	Thysanoptera	Thripidae	112	1	
23 Feb		Aphid	Aphis gossypii (Glover)	Hemiptera	Aphididae			
		Lady bird beetle	Menochilus sexmaculatus (Fabricius)	Coleoptera	Coccinellidae			
		Aphid parasitoid	Aphidius colemani	Hymenoptera	Braconidae			
2 Mar 2010	9	Whitefly	Bemisia tabaci (Gennadius)	Hemiptera	Aleyrodidae	119	Reproductive	
		Thrips	Scirtothrips dorsalis (Hood)	Thysanoptera	Thripidae		1	
		Aphid	Aphis gossypii (Glover)	Hemiptera	Aphididae			
		Lady bird beetle	Menochilus sexmaculatus (Fabricius)	Coleoptera	Coccinellidae			
		Aphid parasitoid	Aphidius colemani	Hymenoptera	Braconidae			
		Fruit borer	Helicoverpa armigera (Hubner)	Lepidoptera	Noctuidae			
9 Mar 2010	10	Whitefly	Bemisia tabaci (Gennadius)	Hemiptera	Aleyrodidae	126	Reproductive	
		Thrips	Scirtothrips dorsalis (Hood)	Thysanoptera	Thripidae			
		Aphid	Aphis gossypii (Glover)	Hemiptera	Aphididae			
		Lady bird beetle	Menochilus sexmaculatus (Fabricius)	Coleoptera	Coccinellidae			
		Aphid parasitoid	Aphidius colemani	Hymenoptera	Braconidae			
		Fruit borer	Helicoverpa armigera (Hubner)	Lepidoptera	Noctuidae			
		Jassid	Amrasca bigutula (Ishida)	Hemiptera	Cicadellidae			
16 Mar 2010	11	Whitefly	Bemisia tabaci (Gennadius)	Hemiptera	Aleyrodidae	133	Reproductive	
10 10101 2010		Thrips	Scirtothrips dorsalis (Hood)	Thysanoptera	Thripidae	100	Reproductive	
		Aphid	Aphis gossypii (Glover)	Hemiptera	Aphididae			
		Lady bird beetle	Menochilus sexmaculatus (Fabricius)	Coleoptera	Coccinellidae			
		Aphid parasitoid	Aphidius colemani	Hymenoptera	Braconidae			
		Fruit borer	Helicoverpa armigera (Hubner)	riymenoptera	Diaconidae			
		Jassid	Spodoptera litura (Fabricius)	Lepidoptera	Noctuidae			
		Jassiu	Amrasca bigutula (Ishida)	Hemiptera	Cicadellidae			
23 Mar 2010	12	Thrips	Scirtothrips dorsalis (Hood)	Thysanoptera	Thripidae	140	Reproductive	
23 Mar 2010	12	Aphid parasitoid	Aphidius colemani	Hymenoptera	Braconidae	140	Reproductive	
		Fruit borer	Helicoverpa armigera (Hubner)	Lepidoptera	Noctuidae			
		Jassid	Spodoptera litura (Fabricius)		Noctuidae			
		Jassid	• • •	Lepidoptera	Cicadellidae			
20 Mar 2010	12	Thring	Amrasca bigutula (Ishida)	Hemiptera Thusanontara		147	Donroduction	
30 Mar 2010	13	Thrips	Scirtothrips dorsalis (Hood)	Thysanoptera	Thripidae Ciandallidaa	147	Reproductive	
		Jassid	Amrasca bigutula (Ishida)	Hemiptera	Cicadellidae			
C A 11 0010	1.4	Aphid parasitoid	Aphidius colemani	Hymenoptera	Braconidae	154		
6 April 2010	14	Whitefly	Bemisia tabaci(Gennadius)	Hemiptera	Aleyrodidae	154		
		Thrips	Scirtothrips dorsalis (Hood)	Thysanoptera	Thripidae		Reproductive	

Internat. J. Plant Protec., 8(2) Oct., 2015 : 270-278
HIND AGRICULTURAL RESEARCH AND TRAINING INSTITUTE

were the damaging stages and feed by rasping and sucking on the leaf, tender shoot, flower buds and fruits. Under heavy infestations, when buds and flowers are attacked, abortion usually occurs. Thrips attack may also result in premature fruit shed. Thrips feeding causes scarring of flowers and skin blemishes and distortion of fruits (scarring, russeting, fruit cracking or splitting), which affects fruit quality.

From the figure it is evident that the pest was present on the crop during the vegetative stage, reproductive stage and remained active upto the first week of April $(14^{\text{th}} \text{ SW})$ *i.e.* the maturity stage of the crop

Aphid, *Aphis gossypii* (Glover) (Hemiptera: Aphididae) :

First appearances of aphids were observed when

the crop age was about 28 days *i.e.* vegetative stage (48^{th} SW) which both nymph and adult feed on tender shoot and underside of leaf forming colonies they suck sap and secrete a sticky honey-dew which encouraged a sooty mould growth on shoot and leaves (Table 1 and Fig. 1). From the figure it is evident that the pest was present on the crop during the vegetative stage and remained active upto the first week of March (9th SW) *i.e.* the maturity stage of the crop.

Jassids, Amrasca bigutula (Ishida) (Hemiptera: Cicadellidae):

First appearance of jassids observed on 26^{th} Feb 2010 at the crop was about 126 days old *i.e.* the maturity stage (9^{th} SW) (Table 1 and Fig. 1). From the figure it is evident that the pest was present on the crop during the

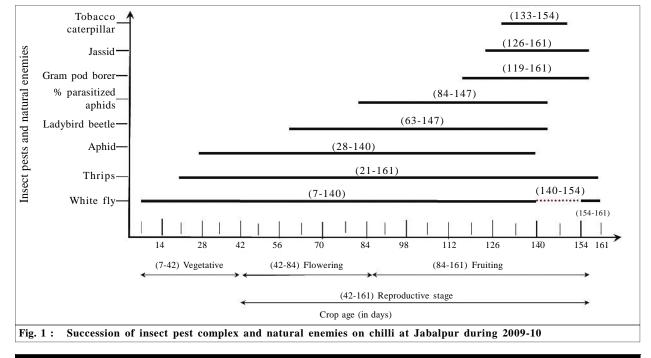


Table 2 : List of insect pests infesting chilli and their natural enemies at Jabalpur during 2009-2010							
Common name	Scientific name	Order	Family				
Chilli thrips	Scirtothrips dorsalis (Hood)	Thysanoptera	Thripidae				
White fly	Bemisia tabaci (Gennadius)	Hemiptera	Aleyrodidae				
Cotton Aphid	Aphis gossypii (Glover)		Aphididae				
Jassid	Amrasca bigutula (Ishida)		Cicadellidae				
Gram pod borer	Helicoverpa armigera (Hubner)	Lepidoptera	Noctuidae				
Tobacco caterpillar	Spodoptera litura (Fabricius)						
Ladybird beetle complex	Menochilus sexmaculatus (Fabricius)	Coleoptera	Coccinellidae				
	Coccinella septempunctata (Linnaeus)						
Aphidus (Parasitized aphid: Mummies)	Aphidius colemani	Hymenoptera	Braconidae				

73 Internat. J. Plant Protec., 8(2) Oct., 2015 : 270-278

13 HIND AGRICULTURAL RESEARCH AND TRAINING INSTITUTE

273

reproductive stage and remained active upto the first week of April (14^{th} SW) *i.e.* the maturity stage of the crop. Nymphs and adult suck sap from plant attacked plant turn pale colour.

Gram pod borer, *Helicoverpa armigera* (Hubner) (Lepidoptera: Noctuidae):

First appearance of gram pod borer larvae was observed when the crop was about 119 days old *i.e.* the maturity stage (9thSW) early instars feed on leaves and then turn on fruits which bore hole on part of fruit (Table 1 and Fig. 1). From the figure it is evident that the pest was present on the crop during the maturity stage and remained active up to the first week of April (14th SW) *i.e.* maturity stage of the crop.

Tobacco caterpillar, *Spodoptera litura* (Fabricius) (Lepidoptera: Noctuidae):

First appearance of tobacco caterpillar was observed when the crop was about 113 days old *i.e.* reproductive stage (8th SW) (Table 1 and Fig. 1). From the figure it is evident that the pest was present on the crop during reproductive stage and remained active up to the forth week of March (13th SW) *i.e.* the maturity stage of the crop.

Ladybird beetle complex, *Menochilus sexmaculatus* (Fabricius) and *Coccinella septempunctata* (Linnaeus) (Coleoptera: Coccinellidae):

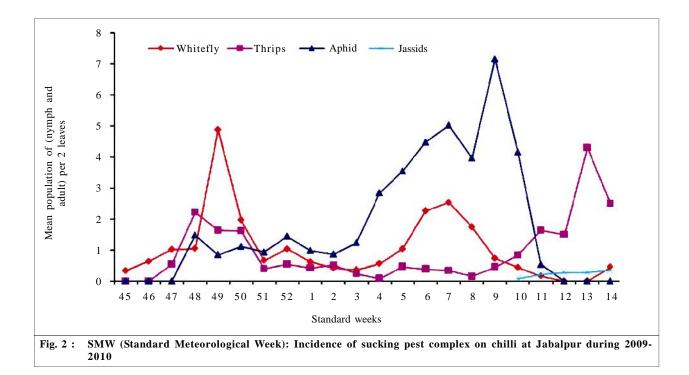
The natural enemy lady bird beetle grub and adults were the predators, which devour eggs of some lepidopteran insect pests, nymph and adult stages of soft bodied insect species *viz.*, whitefly, aphids, jassids and thrips etc.

First appearance of ladybird beetle complex was observed when the crop was about 63 days old *i.e.* reproductive stage (Table 1 and Fig. 1). From the figure it is evident that the natural enemies were present on the crop during the reproductive stage and remained active up to the third week of March *i.e.* aphids population were disappear.

Aphid parasitoid (Aphidius), *Aphidius colemani* (Hymenoptera: Braconidae) :

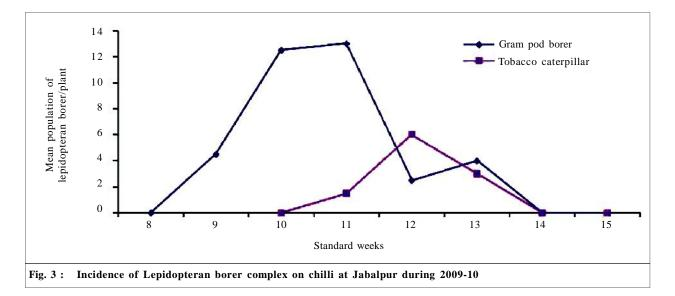
The female wasp insert egg into the body of both immature and adult aphids, as well as winged and wingless forms of aphids can be parasitized. The larva remains within the aphid's body feeding on the internal tissues and eventually kills it.

The Aphidius larva pupates within the aphid body and spins a cocoon which, in turn, makes the aphid body wall appear gold or bronze in colour. This is known as



an aphid "mummy". The adult wasp will chew a neat circular hole in the abdomen of the mummy and emerge. This hole is visible once the Aphidius has emerged. First appearance of a parasitoid on aphid was observed is visible once the Aphidius has emerged when the crop was about 84 days old *i.e.* the reproductive stage (Table

	3 : Inci	: Incidence of sucking pest complex on chilli at Jabalpur during 2009-2010														
S.W.		Mean population of (adult and nymph) of sucking pest complex / 2 leaves / plant														
		Whitefly				Thrips			Aphid			Jassid				
	(Mean of the				(Mean of two			(Mean of two			(Mean of two					
	observations/S.W.)			observations/S.W.)			observations/S.W.)			observations/S.W.)						
	U	M	L	Mean	U	М	L	Mean	U	M	L	Mean	U	M	L	Mean
45	0.40	0.25	0.35	0.33	0.00	0.00	0.00	0.00	0.00	0.00	0.00	0.00	0.00	0.00	0.00	0.00
46	0.75	0.60	0.55	0.63	0.00	0.00	0.00	0.00	0.00	0.00	0.00	0.00	0.00	0.00	0.00	0.00
47	0.75	1.55	0.75	1.02	0.55	0.80	0.30	0.55	0.00	0.00	0.00	0.00	0.00	0.00	0.00	0.00
48	1.35	1.05	0.75	1.05	2.90	2.30	1.45	2.22	1.30	1.40	1.75	1.48	0.00	0.00	0.00	0.00
49	1.25	0.90	12.5	4.88	2.10	1.45	1.35	1.63	1.05	0.60	0.90	0.85	0.00	0.00	0.00	0.00
50	2.55	1.65	1.70	1.97	1.75	1.75	1.35	1.62	1.00	0.95	1.40	1.12	0.00	0.00	0.00	0.00
51	0.80	0.95	0.25	0.67	0.15	0.80	0.25	0.40	1.10	1.05	0.65	0.93	0.00	0.00	0.00	0.00
52	1.00	1.25	0.85	1.03	0.65	0.40	0.60	0.55	1.15	1.55	1.65	1.45	0.00	0.00	0.00	0.00
1	0.50	0.45	0.90	0.62	0.60	0.55	0.10	0.42	0.80	1.65	0.50	0.98	0.00	0.00	0.00	0.00
2	0.60	0.45	0.20	0.42	0.70	0.60	0.25	0.52	1.75	0.60	0.25	0.87	0.00	0.00	0.00	0.00
3	0.40	0.50	0.20	0.37	0.35	0.30	0.05	0.23	1.55	1.65	0.55	1.25	0.00	0.00	0.00	0.00
4	0.40	0.60	0.70	0.57	0.10	0.05	0.10	0.08	4.60	2.25	1.70	2.85	0.00	0.00	0.00	0.00
5	1.10	0.95	1.05	1.03	0.85	0.50	0.05	0.47	2.75	5.40	2.50	3.55	0.00	0.00	0.00	0.00
6	2.70	2.20	1.90	2.27	0.35	0.70	0.10	0.38	3.85	5.70	3.90	4.48	0.00	0.00	0.00	0.00
7	2.40	3.00	2.20	2.53	0.20	0.65	0.15	0.33	6.65	6.20	2.25	5.03	0.00	0.00	0.00	0.00
8	1.85	1.70	1.70	1.75	0.00	0.30	0.15	0.15	3.30	3.55	5.05	3.97	0.00	0.00	0.00	0.00
9	1.40	0.45	0.35	0.73	0.40	0.50	0.45	0.45	6.35	7.25	7.90	7.17	0.00	0.00	0.00	0.00
10	0.45	0.65	0.20	0.43	0.80	1.00	0.70	0.83	3.40	4.70	4.40	4.17	0.15	0.05	0.05	0.08
11	0.15	0.20	0.15	0.17	1.65	1.75	1.50	1.63	0.35	0.90	0.35	0.53	0.10	0.40	0.15	0.22
12	0.00	0.00	0.00	0.00	1.40	1.80	1.30	1.50	0.00	0.00	0.00	0.00	0.35	0.45	0.05	0.28
13	0.00	0.00	0.00	0.00	4.50	4.50	3.90	4.30	0.00	0.00	0.00	0.00	0.10	0.40	0.35	0.28
14	0.45	0.65	0.25	0.45	2.75	2.95	1.80	2.50	0.00	0.00	0.00	0.00	0.55	0.45	0.05	0.35



1 and Fig. 1). From the figure it is evident that the parasitoid was present on the aphid when crop in reproductive stage and remained active up to the third week of March.

Compilation of the information on insect pest succession on chilli revealed that 6 species of insect pests appeared at different stages of crop growth which constituted 3 species of Hemiptera (34%), 2 species of

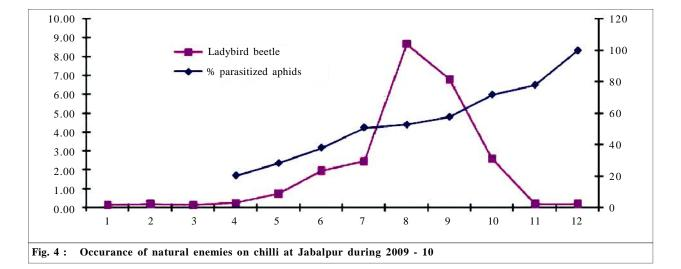


Table 4 : In	ncidence of Pe	st complex :	and natural	enemies on c	hilli at Jabalpur	during 2009	9-10		
					ts and Natural end				
			f (adult and n		Mean popul		Mean population of grub	% parasitized aphids by unknown	
Standard	Of sucki Whitefly	ng pest com Thrips	olex / 2 leave Aphids	s / plant Jassids	larvae/ p H. armigera	S. litura	and adult / plant Ladybird beetle		
weeks	winterry	rmps	Apinus	Jassius	п. armigera	S. Illura	(C. septempunctata	parasitoid	
		-					And M. sexmaculatus)	I	
45	0.33	0.00	0.00	0.00	-	-	-	-	
46	0.63	0.00	0.00	0.00	-	-	-		
47	1.02	0.55	0.00	0.00	-	-	-	-	
48	1.05	2.22	1.48	0.00	-	-	-	-	
49	4.88	1.63	0.85	0.00	-	-	-	-	
50	1.97	1.62	1.12	0.00	-	-	-	-	
51	0.67	0.40	0.93	0.00	-	-	-	-	
52	1.03	0.55	1.45	0.00	-	-	-	-	
1	0.62	0.42	0.98	0.00	0.00	0.00	1.50	0.00	
2	0.42	0.52	0.87	0.00	0.00	0.00	2.00	0.00	
3	0.37	0.23	1.25	0.00	0.00	0.00	1.50	0.00	
4	0.57	0.08	2.85	0.00	0.00	000	2.50	20.47	
5	1.03	0.47	3.55	0.00	0.00	0.00	7.50	28.28	
6	2.27	0.38	4.48	0.00	0.00	0.00	19.50	38.16	
7	2.53	0.33	5.03	0.00	0.00	0.00	24.50	50.97	
8	1.75	0.15	3.97	0.00	0.00	0.00	86.50	52.78	
9	0.73	0.45	7.17	0.00	4.50	0.00	68.00	57.76	
10	0.43	0.83	4.17	0.08	12.50	0.00	26.00	71.91	
11	0.17	1.63	0.53	0.22	13.00	1.50	2.00	78.08	
12	0.00	1.50	0.00	0.28	2.50	6.00	2.00	100.00	
13	0.00	4.30	0.00	0.28	4.00	3.00	0.00	0.00	
14	0.45	2.50	0.00	0.35	0.00	0.00	0.00	0.00	

Internat. J. Plant Protec., 8(2) Oct., 2015 : 270-278 476 HIND AGRICULTURAL RESEARCH AND TRAINING INSTITUTE

Lepidoptera (22%), 2 species of Coleoptera (22%), 1 species of Thysanoptera (11%) and 1 species of Hymenoptera (11%), respectively (Table 2 and Fig. 4).

Preference of sucking pest complex on different level of plant canopy :

Whitefly, *Bemisia tabaci* (Gennadius) (Hemiptera: Aleyrodidae):

Comparison of mean whitefly population (Table 3) on different levels of plant canopy recorded that maximum population was recorded in lower (12.5 whitefly/2 leaves) followed by upper (9.65 whitefly/2 leaves) and middle (9.09 whitefly/2 leaves) but all upper, middle and lower combinations *i.e.* U/M, M/L and U/L which was show statistically non significant.

Chilli thrips, *Scirtothrips dorsalis* (Hood.) (Thysanoptera: Thripidae):

Comparison of mean thrips population (Table 3) on different levels of plant canopy recorded that maximum population was recorded in middle (10.75 thrips/2 leaves) followed by upper (10.34 thrips/2 leaves) and lower (7.22 thrips/2 leaves) but all upper, middle and lower combinations *i.e.* U/M and U/L which were show statistically non significant and M/L which was show statistically significant and mean value is 3.87 and observed value of t (=5.63).

Aphid, *Aphis gossypii* (Glover) (Hemiptera: Aphididae):

Comparison of mean aphids population (Table 4) on different levels of plant canopy recorded that maximum population was recorded in middle (28.37 aphids/2 leaves) followed by upper (25.56 aphids/2 leaves) and lower (22.31 aphids/2 leaves) but all upper, middle and lower combinations *i.e.* U/M, M/L and U/L which was show statistically non-significant.

Jassids, Amrasca bigutula (Ishida)(Hemiptera: Cicadellidae):

Comparison of mean jassids population (Table 3) on different levels of plant canopy recorded that maximum population was recorded in middle (3.5 jassids/2 leaves) followed by upper (2.5 jassids/2 leaves) and lower (1.3 jassids/2 leaves) but all upper, middle and lower combinations *i.e.* U/M, M/L and U/L which was show statistically non-significant.

REFERENCES

Anonymous (2005). *Compendium of Agricultural Statistics*, Government of Madhya Pradesh Bhopal. pp:142.

Anonymous (2006). Commissionner, Land Record, M.P. Ministry of Agriculture, Government of India, pp:1-47.

Anonymous (2009). Indian Horticulture Database NHB. Ministry of Agriculture, Government of India,pp:1-301.

Anonymous (2103). Annual Report (Various issues : 2009 to 2013). Spice Board, Calicut (Kerala) India.

Ayyar, T.V.R. (1940). *Handbook of economic entomology for South India*. Govt. Press, Madras, pp :1-240.

Baloch, H.B., Baloch, L.S., Rustamani, M.A., Hussain, T., Talpur, M.A. and Rao, S.A. (1994). Insect pests associated with *Capsicum annum* (Linn.) during summer season at Tandojam."14th Pakistan Congress of Zoology held from 1-3 Ap.1994 at University of Karachi, Pakistan. *Proceeding of Pakistan Congress of Zool.*, 14 : 243-247.

Bhede, B.V., Suryawanshi, D.S. and More, D.G. (2008). Population dynamics and bioefficacy of newer insecticide against chilli thrips, *Scirtothrips dorsalis* (Hood). *Indian. J. Ent.*, **70**(3): 223-226.

Gupta, S.N. and Naik, K.B. (2008). *Instant Horticulture*, Jain Brothers, New Delhi. pp. 215.

Hilje, L., Cubillo, D. and Segura, L. (1993). Ecological observations on the whitefly *Bemisia tabaci* (Gennadius) in costa rica. *Manejo Integrado de Plagas.*, (30): 24-30.

Hosamani, A.C., Thulasiram, K., Patil, B.V., Bheemana, M. and Hanchinal, S.G. (2005). Fenpropathrin (Meothrin) 30 EC an ideal insecticide for chilli (*Capsicum annum* L) pest management. *Pestol.*, 24 (2):21-24.

Idris, A.B. and Mohamad-Roff, M.N. (2002). Vertical and temporal distribution of *Aphis gossypii* Glover and *coccinellid* populations on different chilli (*Capsicum annum*) varieties. *J. Asia Pacific Entomol.*, **5**(2): 185-191.

Jadhav, V. R., Wadnerkar, D.W. and Jayewar, N.E. (2004). Fipronil 5% SC : an effective insecticide against sucking pests of chilli (*Capsicum annum* L). *Pestol.*, **28** (10):84-87.

Kandoria, J.L., Jamwal, R. and Singh, Gurdip (1989). Seasonal activity and host range of *Aphis gossypii* (Glover) in the Punjab. J. Insect Sci., **2**(1): 68-70

Kulat, S.S. (1999). Outbreak of aphids, *Aphis gossypii* Glover (Hemiptera : Aphididae) on chillies in Maharashtra. *Insect Environ.*, **5**(3): 119

²⁷⁷ Internat. J. Plant Protec., 8(2) Oct., 2015 : 270-278

HIND AGRICULTURAL RESEARCH AND TRAINING INSTITUTE

Kumar, S., Mani, C. and Singh, R.N. (2005). Field evaluation of omite and some other acaricides against broad mite, *Polyphagotarsonemus latus* (Banks) on chilli under Varanasi conditions of Eastern Uttar Pradesh. *Pestol.*, **29**(11):61-63.

Lokhande, R.K. (1986). Succession of insect pests on chilli and their chemical control. M.Sc.(Ag.) Thesis, Jawaharlal Nehru Krishi Vishwa Vidyalaya, Jabalpur, M.P. (INDIA) pp.1-115.

Mani, M. and Krishnamoorthy, A. (2004). Role of predators in the control of horticultural crop pests of India. *Indian Insect Predators Biological Control*, 297-327

Manjunatha, M., Hanchinal, S.G. and Reddy, G.V.P. (2001). Survey of yellow mite and thrips on chilli in North Karnataka. *Insect Environ.*, 6(4): 178.

Nadaf, A.M. and Kulkarni, K.A. (2006). Seasonal incidence of the fruit borers, *Helicoverpa armigera* (Hubner) and *Spodoptera litura* (Fabricius) on chilli in Dharwad. *Karnataka J. Agric. Sci.*, **19**(3): 549-552.

Narvaria, B.S. (2003). Evaluation of botanicals products against pest complex of chilli (*Capsicum annum* L.). M.Sc.(Ag.) Thesis, Jawaharlal Nehru Krishi Vishwa Vidyala, Jabalpur, M.P. (INDIA) pp. 1-89.

Nelson, S.J. and Natarajan, S. (1994). Economic threshold level of thrips in semi-dry chilli. *South Indian J. Hort.*, **42**(5): 336-338.

Panickar, B.K. and Patel, J.R. (2001). Population dynamics

of different species of thrips on chilli, cotton and pigeonpea. *Indian J. Ent.*, **63**(2): 170-175.

Patel, B.H., Koshiya, D.J. and Korat, D.M. (2009). Population dynamics of chilli thrips, *Scirtothrips dorsalis* Hood in relation to weather parameters. *Karnataka J. Agric. Sci.*, 22(1): 108-110.

Patel, J.R., Patel, R.C. and Amin, P.R. (1983). Efficacy of systemic insecticides on thrips and mites and its relation to leaf curl disease of chilli. *Gujarat Agric. Univ. Res.J.*, **8**(2):129-133.

Patel, R.K. and Khatri, A.K. (1982). Note on efficacy of insecticides against chilli thrips.*J.N.K.V.V. Res.J.*, 16 (3):274-275

Shukla, Abhishek (2006). Seasonal activity of thrips, *Scirtothrips dorsalis* on chilli crop. *Indian J. Tropical Biodiversity*, **14**(2): 171-174.

Snedecor, G.W. and Cochran, W.G. (1967). *Statistical methods*, Oxford and IBH Publishing Company, New Delhi, pp:1-292

Varadharajan, S. and Veeravel, R. (1995). Population dynamics of chilli thrips *Scirtothrips dorsalis* hood in Annamalainagar. *Indian J. Eco.*, **22**(1): 27-30.

Venzon, M., C.H.C.M.de Oliveira, M.da.C.Rosado and Filho, A. Pallini (2006). Pests associated with chilli crops and management strategies. *Informe. Agropecuario.*, 27(235): 75-86.

